

# BRECKENRIDGE

PATTERN BOOK • VERSION 3 • 07/06/22





MAILBOX CLUSTER



### BRECKENRIDGE SITE PLAN

1

ZONING DATA

SITE AREA 17.63 Acres

CCD (COMMUNITY CHARACTER DEVELOPMENT DISTRICT) FREEDOM B ( OVERLAY)

ZONING INFORMATION (CRANBERRY TOWNSHIP)

CCD WITH FREEDOM B OVERLAY SINGLE FAMILY ATTACHED DWELLINGS/TOWNHOUSES

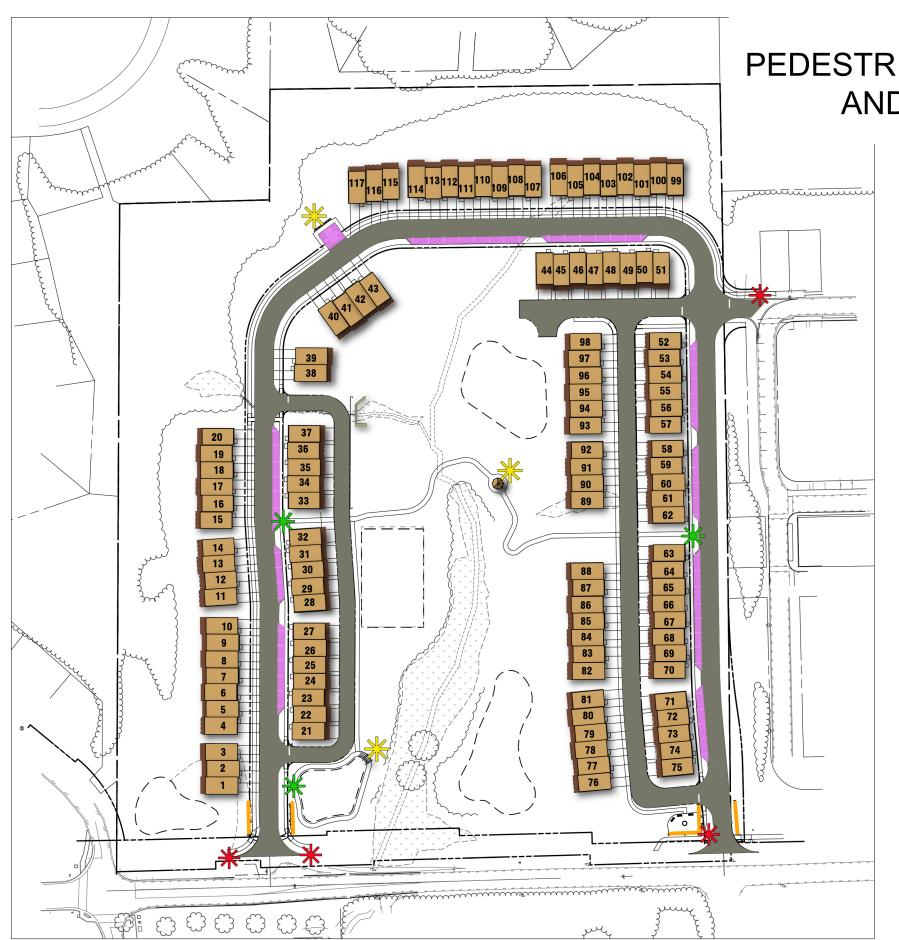
FLOOD ZONE CLASSIFICATION ZONE - X

BUILDING SEPARATION

MINIMUM ACREAGE MAXIMUM GROSS DENSITY 10 UNITS PER ACRE	REQUIRED 15 Acres 177 Units	PROVIDED 17.63 Acres 112 Units
MINIMUM TO MAXIMUM COMMERCIAL AREA	5%	*0%
MINIMUM OPEN SPACE TOTAL 15% ACTIVE OPEN SPACE PASSIVE OPEN SPACE GREENS, PLAZAS, OR SQUARES	15% 5% 5% 5%	60.24% 5.05% 49.63% 5.56%
MAXIMUM BUILDING HEIGHT STORIES FEET	4 Stories 65 Feet	3 Stories 34 Feet
MINIMUM BUILDING HEIGHT (20 FEET OR 2 STORIES)	20 Feet	>20 Feet
MAXIMUM IMPERVIOUS AREA	85%	46%
MAXIMUM HEIGHT	50 Feet	35 Feet
BUILDING SETBACK		
PROPERTY LINE	50 Feet	> 50 Feet
BUILD TO LINE (6 TO 12 FEET)	6-12 Feet	6-12 Feet

This site plan is an artist's rendering and is for illustrative purposes only. All landscaping will be in accordance with the civil/landscaping drawings.





# PEDESTRIAN, STREET, AMENITY AND PARKING PLAN



Design Guidelines

Fence and Pier Street Wall per Exhibit 'B'

General Manual of Written and Graphic

Waiver Requested

This site plan is an artist's rendering and is for illustrative purposes only. All landscaping will be in accordance with the civil/landscaping drawings.



### OPEN SPACE PLAN





This site plan is an artist's rendering and is for illustrative purposes only. All landscaping will be in accordance with the civil/landscaping drawings.



### MENDELSSOHN

2 UNIT GRAND TOWNHOME

Welcome to the Mendelssohn, where the convenience of townhome living meets the amenities of a single family home. On the main living level, an enormous Country Kitchen with optional island opens onto a bright and airy Living Room, perfect for entertaining and featuring either a handy coat closet or a conveniently placed powder room. Upstairs are two spacious extra bedrooms with ample closet space and a hall bath, and a generous Owner's Bedroom that features an optional tray ceiling and a huge walk-in closet. A separate Owner's Bath features an optional dual vanity and optional oversized tub; or choose the opt. oversized shower. For a truly spa-like experience, select the Luxury Owner's Bath with separate soaking tub and shower. No matter what you choose, you'll still have a convenient 2nd floor laundry with room for sideby-side washer and dryer. Several lower level floor plans are available depending on community – all feature options for a finished Recreation Room, Study, and Powder Room or Bath.







### MENDELSSOHN

5 UNIT GRAND TOWNHOME

Welcome to the Mendelssohn, where the convenience of townhome living meets the amenities of a single family home. On the main living level, an enormous Country Kitchen with optional island opens onto a bright and airy Living Room, perfect for entertaining and featuring either a handy coat closet or a conveniently placed powder room. Upstairs are two spacious extra bedrooms with ample closet space and a hall bath, and a generous Owner's Bedroom that features an optional tray ceiling and a huge walk-in closet. A separate Owner's Bath features an optional dual vanity and optional oversized tub; or choose the opt. oversized shower. For a truly spa-like experience, select the Luxury Owner's Bath with separate soaking tub and shower. No matter what you choose, you'll still have a convenient 2nd floor laundry with room for sideby-side washer and dryer. Several lower level floor plans are available depending on community – all feature options for a finished Recreation Room, Study, and Powder Room or Bath.

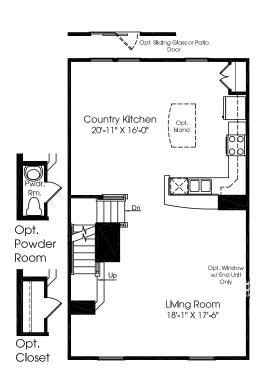


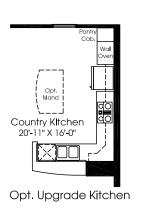


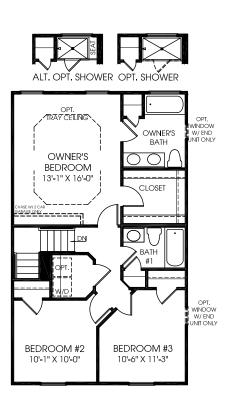


### MENDELSSOHN FLOORPLAN

### Main Level









Lower Level

Upper Level



### **SCHUBERT**

GRAND TOWNHOME

The Schubert, at the largest of the Composer II series homes, offers the space and customizing details of single-family living with the convenience of a townhome. On the main living level, you're greeted by an enormous and airy kitchen with a huge island perfect for entertaining. The dining room provides space for a more formal meal while the great room is perfect for movie night evenings at home. Up a flight of stairs designed to be elegant and functional, the upper level boasts three bedrooms, two baths, and a full sized 2nd floor laundry with extra shelf space and an optional laundry tub. No need to worry about storage space – generous closets abound in both bedrooms. The Owner's Bedroom is a private retreat accented with an optional tray ceiling and featuring an enormous walk-in closet. The Owner's Bath boasts a soaking tub and separate shower with seat and a dual vanity for the ultimate in convenience. Several lower level floor plans are available depending on community.



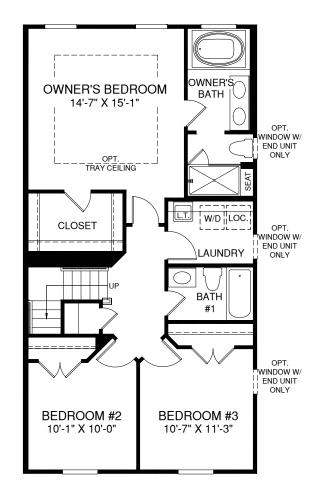




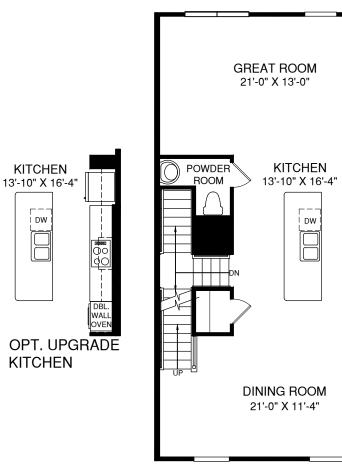




### SCHUBERT FRONT ENTRY FLOORPLAN



Upper Level



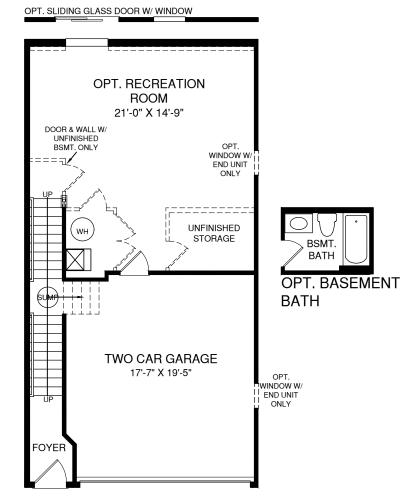
OPT. SLIDING GLASS DOOR

Main Level

WINDOW W/



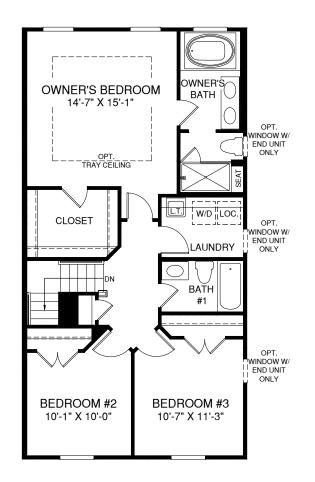
Opt. Basement Bedroom



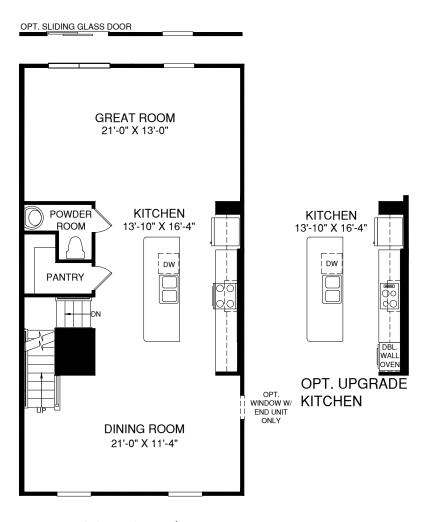
Lower Level

# NEIGHBORHOOD ARCHITECTURE

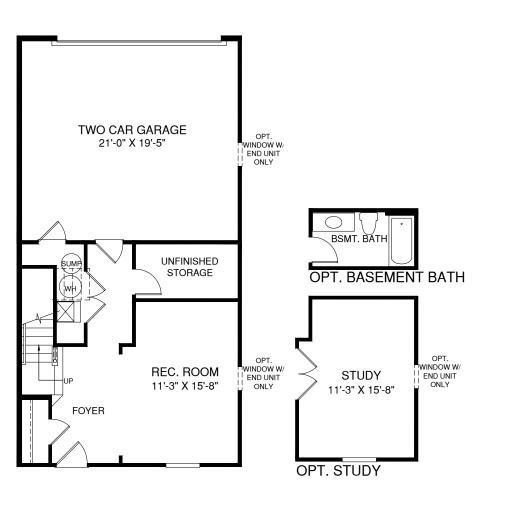
### SCHUBERT REAR ENTRY FLOORPLAN



Upper Level



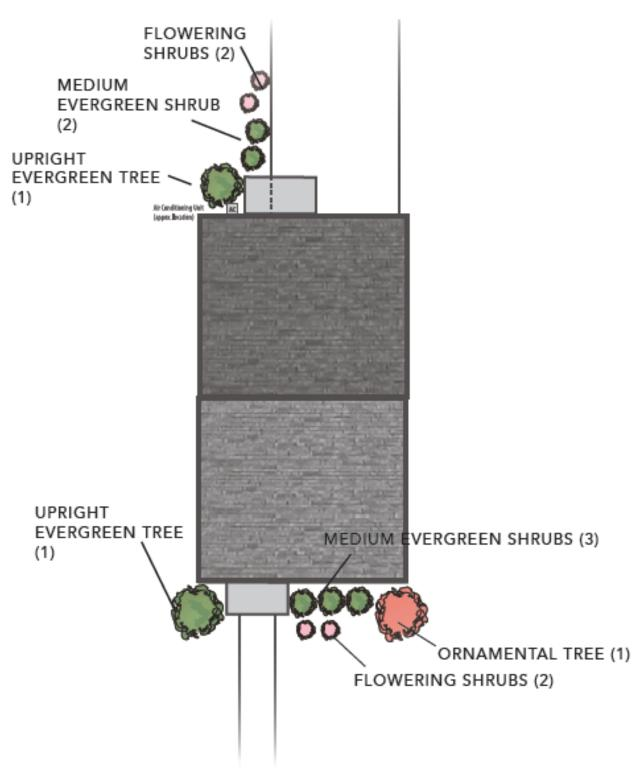
Main Level



Lower Level



### LANDSCAPING PLAN - REAR ENTRY/ALLEY CENTER UNIT



#### EVERGREEN SHRUBS (MEDIUM/SMALL) - 24"

Boxwood var. Japanese Euonymus Manhattan Euonymus Japanese Holly var. Chinese Holly Compact Inkberry China Girl Holly Blue Holly Juniper var. Otto Luyken Laurel

Skip Laurel

Dense Yew Hicks Yew

Juniper var. Hicks Yew Capitata Yew Arborvitae var.

4' - 5'

### FLOWERING SHRUBS - 24"

Viburnum var. Azaleas var. Hydrangea var. Rose var. Spirea var.

#### UPRIGHT EVERGREEN

Eastern Redbud Flowering Dogwood Kousa Dogwood Crapemyrtle Star Magnolia Saucer Magnolia Sweetbay Magnolia Flowering Plum Flowering Cherry var. Flowering Pear var

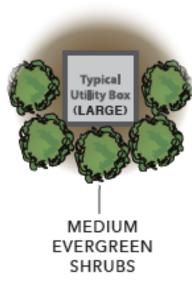
ORNAMENTAL TREES

Riverbirch (bark interest)

1.5 - 2" CAL

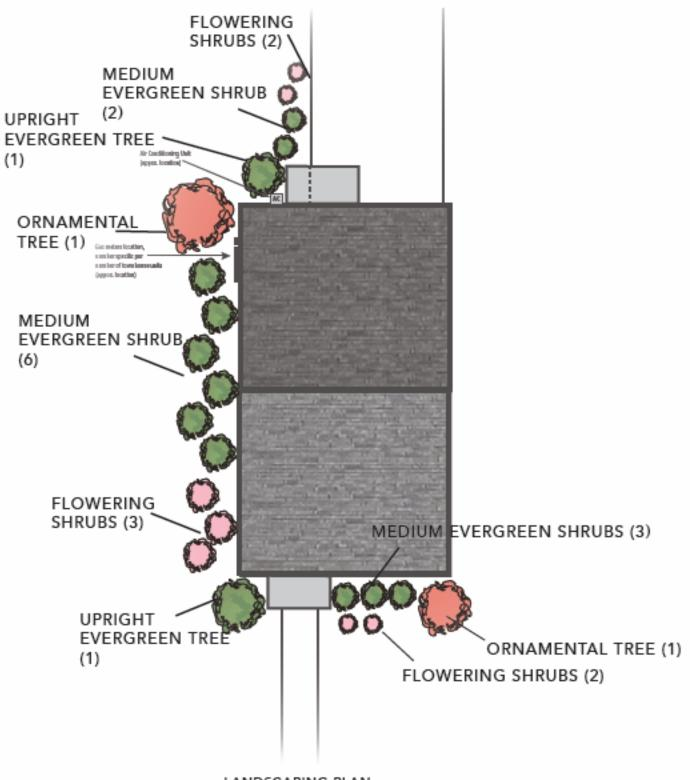
Serviceberry

Weather, sun exposure & seasonal availability will dictate selections of landscaping materials.



LANDSCAPING PLAN TOWNHOME - STREET/GREEN FRONT

### Landscaping Plan - End Unit Rear Entry



### EVERGREEN SHRUBS (MEDIUM/SMALL) - 24"

Boxwood var.
Japanese Euonymus
Manhattan Euonymus
Japanese Holly var.
Chinese Holly
Compact Inkberry
China Girl Holly
Blue Holly
Juniper var.
Otto Luyken Laurel
Skip Laurel

Dense Yew

Hicks Yew

### UPRIGHT EVERGREEN

Viburnum var.

Hydrangea var.

Azaleas var.

Rose var.

Spirea var.

FLOWERING SHRUBS - 24"

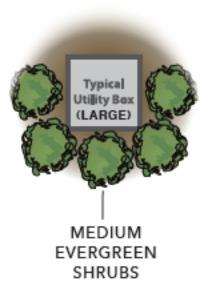
4' - 5' Juniper var. Hicks Yew Capitata Yew Arborvitae var.

#### ORNAMENTAL TREES

1.5 - 2" CAL
Serviceberry
Riverbirch (bark interest)
Eastern Redbud
Flowering Dogwood
Kousa Dogwood
Crapemyrtle
Star Magnolia

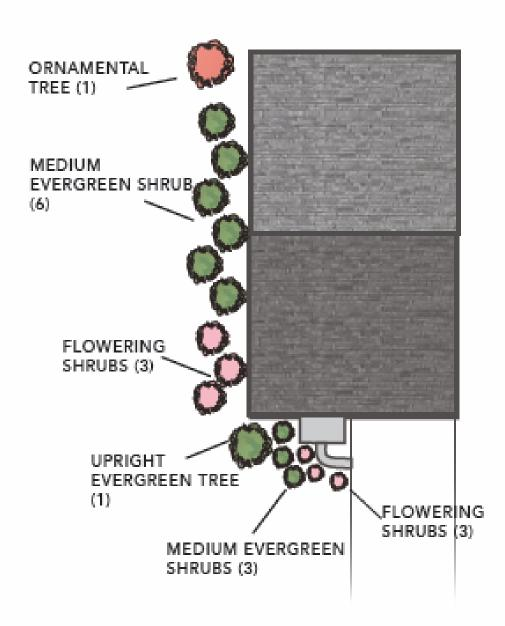
Star Magnolia Saucer Magnolia Sweetbay Magnolia Flowering Plum Flowering Cherry var. Flowering Pear var

Weather, sun exposure & seasonal availability will dictate selections of landscaping materials.



LANDSCAPING PLAN TOWNHOME - STREET/GREEN FRONT

### LANDSCAPING PLAN - END UNIT FRONT ENTRY



LANDSCAPING PLAN TOWNHOME - STREET/GREEN FRONT

#### EVERGREEN SHRUBS (MEDIUM/SMALL) - 24"

Boxwood var.
Japanese Euonymus
Manhattan Euonymus
Japanese Holly var.
Chinese Holly
Compact Inkberry
China Girl Holly
Blue Holly

Juniper var. Otto Luyken Laurel Skip Laurel

Dense Yew Hicks Yew

### FLOWERING SHRUBS - 24"

Viburnum var. Azaleas var. Hydrangea var. Rose var. Spirea var.

#### UPRIGHT EVERGREEN

4' - 5' Juniper var. Hicks Yew Capitata Yew Arborvitae var.

#### ORNAMENTAL TREES 1.5 - 2" CAL


Serviceberry Riverbirch (bark interest) Eastern Redbud

Flowering Dogwood Kousa Dogwood Crapemyrtle Star Magnolia

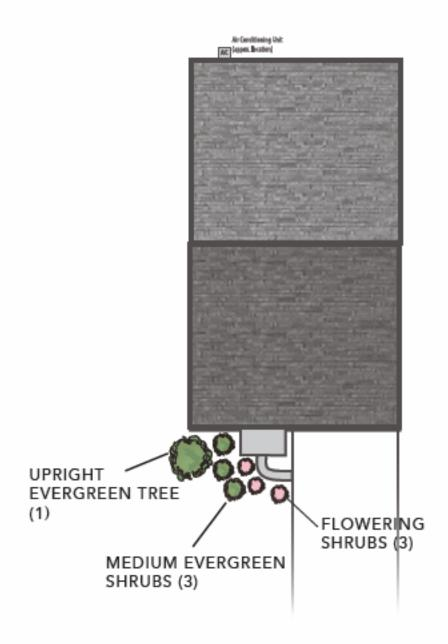
Saucer Magnolia Sweetbay Magnolia Flowering Plum Flowering Cherry var.

Flowering Pear var

Weather, sun exposure & seasonal availability will dictate selections of landscaping materials.



### LANDSCAPING PLAN - FRONT ENTRY CENTER UNIT



LANDSCAPING PLAN TOWNHOME - STREET/GREEN FRONT

### EVERGREEN SHRUBS (MEDIUM/SMALL) - 24"

Boxwood var.
Japanese Euonymus
Manhattan Euonymus
Japanese Holly var.
Chinese Holly
Compact Inkberry
China Girl Holly
Blue Holly
Juniper var.
Otto Luyken Laurel

Skip Laurel

Dense Yew Hicks Yew 4' - 5' Juniper var. Hicks Yew Capitata Yew Arborvitae var.

#### FLOWERING SHRUBS - 24"

Viburnum var. Azaleas var. Hydrangea var. Rose var. Spirea var.

#### UPRIGHT EVERGREEN

Flowering Dogwood Kousa Dogwood Crapemyrtle Star Magnolia Saucer Magnolia Sweetbay Magnolia Flowering Plum Flowering Cherry var. Flowering Pear var

ORNAMENTAL TREES

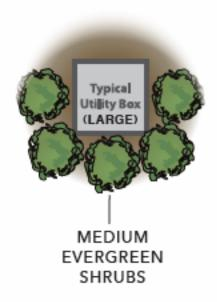
Riverbirch (bark interest)

1.5 - 2" CAL

Serviceberry

Eastern Redbud

Weather, sun exposure & seasonal availability will dictate selections of landscaping materials.



# REFTSCAPE



# PREFTSCAPE



# FRETSCAPE



# FREFISCAPE



# FREFISCAPE



# PREFTSCAPE



# PREFTSCAPE



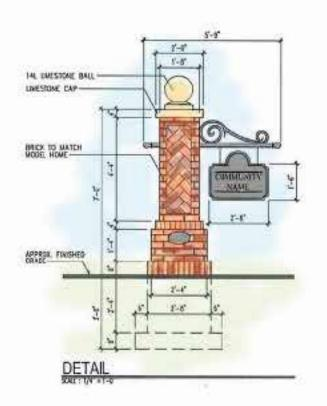
# STREETSCAPE

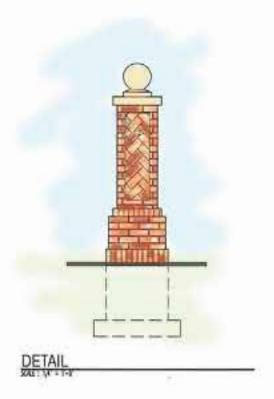


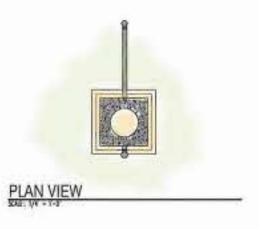
# REFTSCAPE

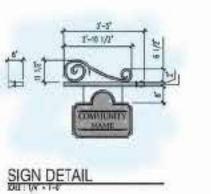


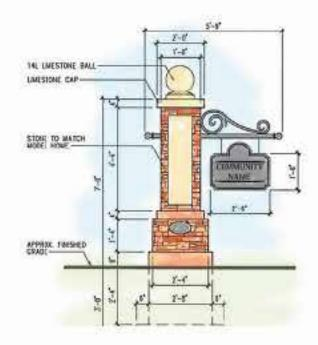
## **ENTRY MONUMENT**

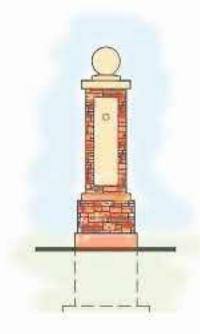






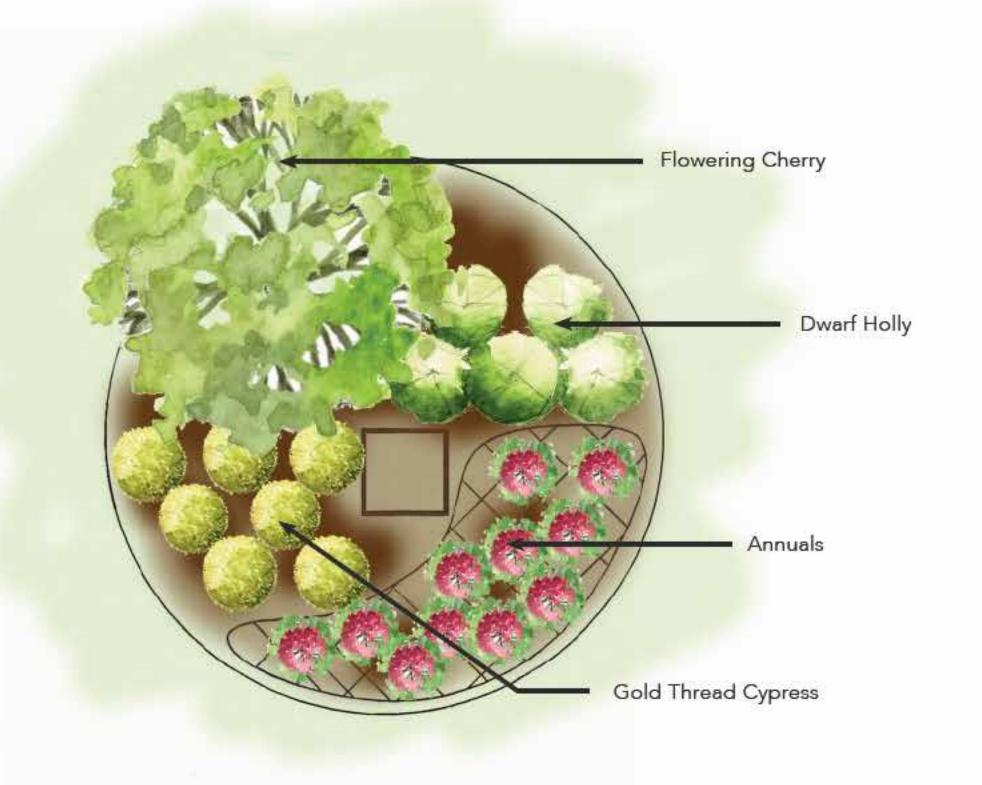








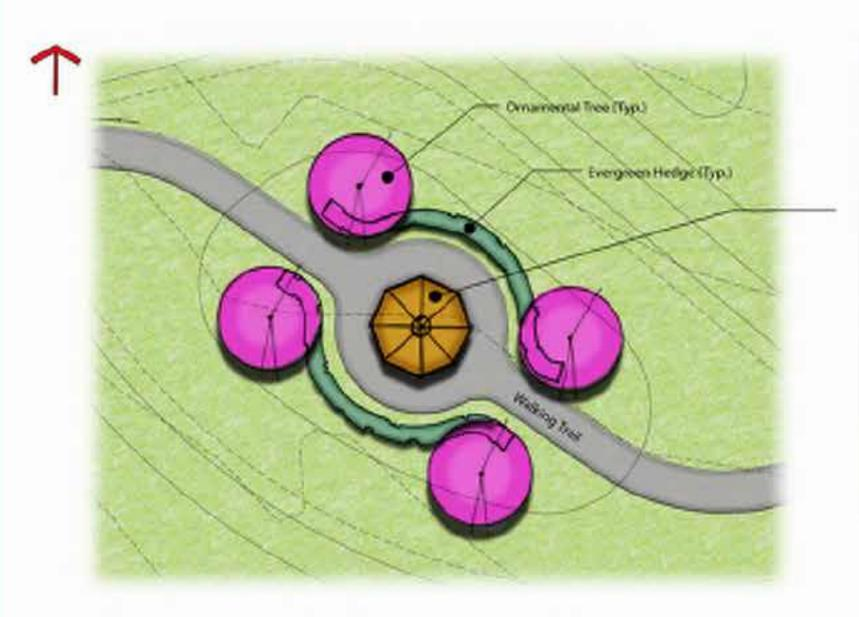
## ENTRY MONUMENT LANDSCAPING





# HGHBORHOOD ENHANCEMENTS

### BRECKENRIDGE GAZEBO



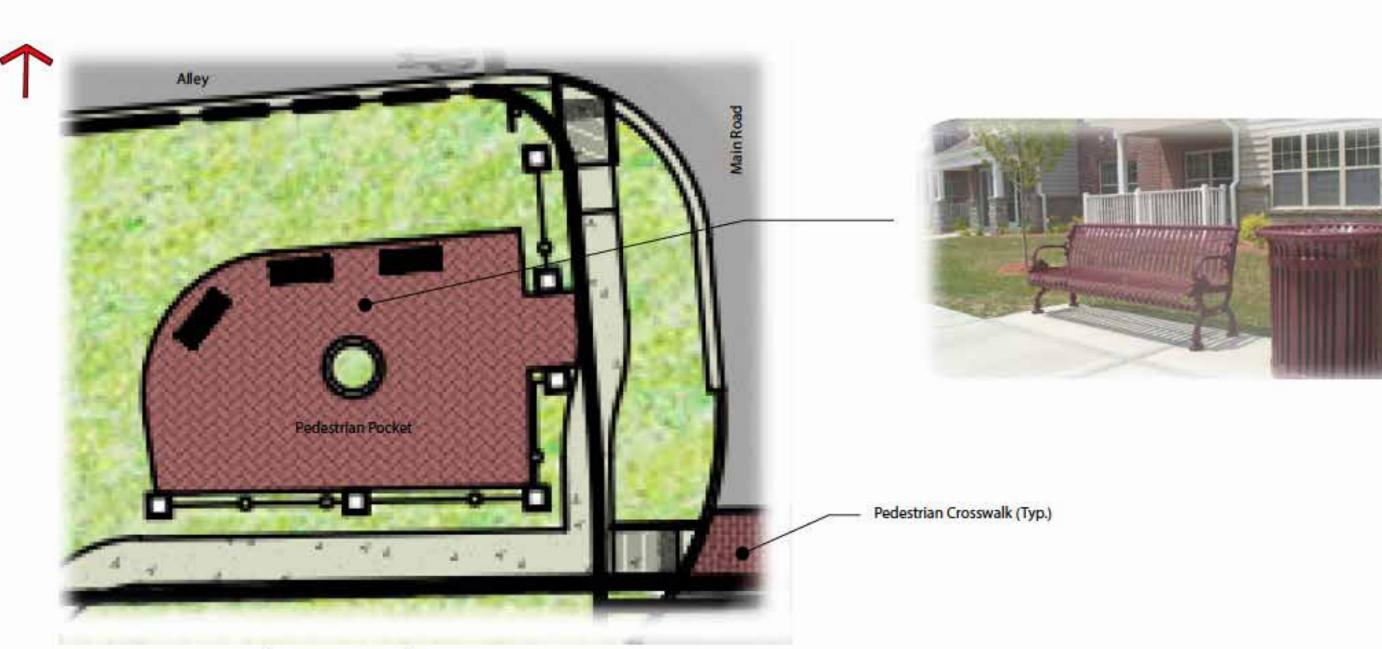


Gazebo at Wet Pond



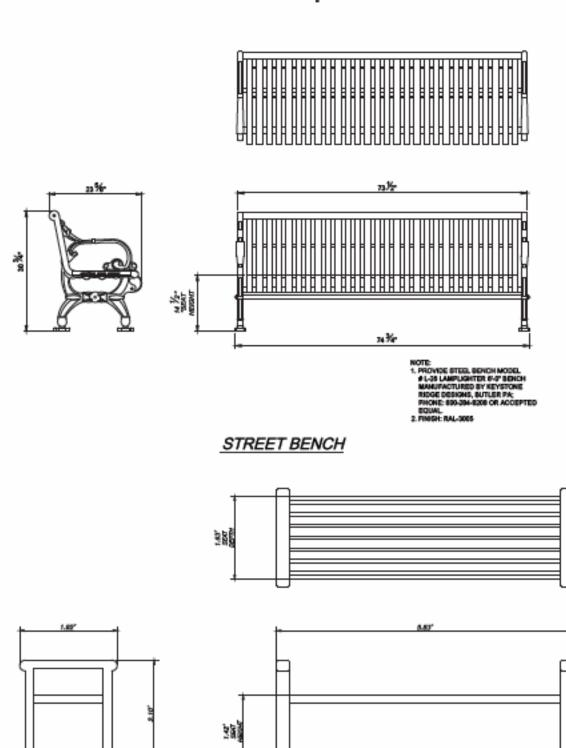


Trellis at Rain Garden



Pedestrian Pocket at Entrance

### Benches & Waste Receptacles



PARK BENCH




### BRECKENRIDGE SIDEWALKS






# NEIGHBORHOOD ENHANCEMENTS


### BRECKENRIDGE LIGHTING











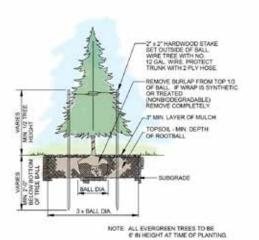




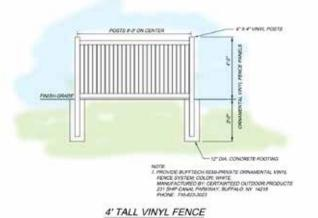


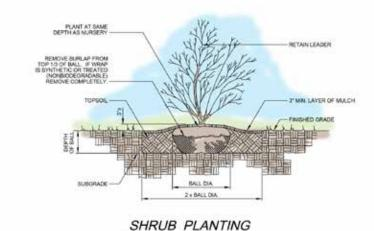


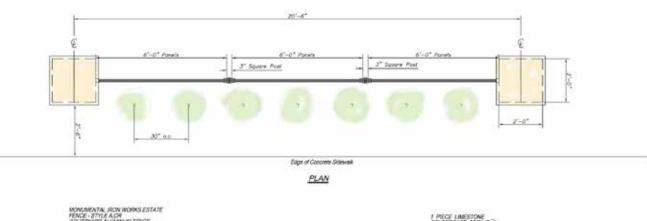
### FENCE & LANDSCAPING FEATURES

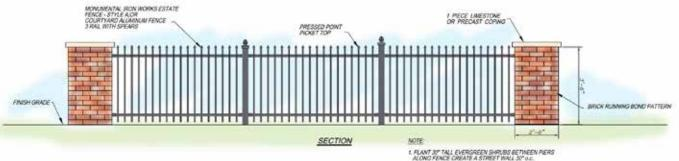


#### **EVERGREEN TREE PLANTING**



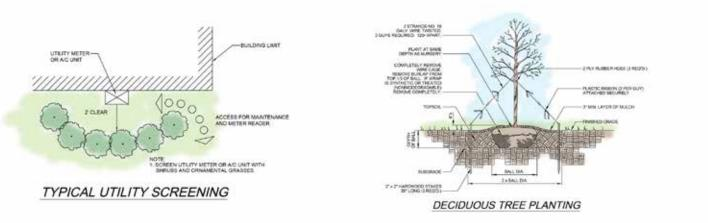


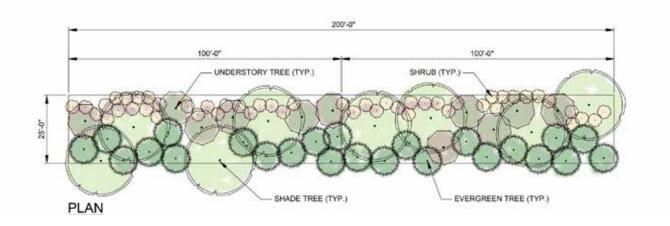




STREET WALL (FENCE AND BRICK PIERS)
Scale: 1" = 2'-0"

2 BRICK: REDLAND BRICK INC.; NEW CHURCHLL 1973





ROW LABELS	STONE PROFILE	HARDIE PRIMARY	HARDIE ACCENT	SHUTTERS	TRIM	COMPLEMENTARY DOOR	BRIGHT DOOR
Vibrant Brown TH-01	Ledgestone	Evening Blue	Evening Blue	Pebblestone Clay	Almond	Tavern Taupe - SW7508	Tavern Taupe - SW7508
Vibrant Brown TH-02	Ledgestone	Autumn Tan	Autumn Tan	Terra Brown	Almond	French Roast - SW6069	French Roast - SW6069
Vibrant Brown TH-03	Ledgestone	Mountain Sage	Mountain Sage	Pebblestone Clay	Almond	Tavern Taupe - SW7508	Tavern Taupe - SW7508
Vibrant Brown TH-04	Ledgestone	Monterey Taupe	Monterey Taupe	Blue	Almond	Outerspace - SW6251	Outerspace - SW6251
Vibrant Brown TH-05	Ledgestone	Countrylane Red	Countrylane Red	Brown	Almond	Black Fox - SW7020	Black Fox - SW7020
Vibrant Brown TH-06	Ledgestone	Sandstone Beige	Sandstone Beige	Blue	Almond	Outerspace - SW6251	Outerspace - SW6251
Vibrant Brown TH-07	Ledgestone	Heathered Moss	Heathered Moss	Terra Brown	Almond	French Roast - SW6069	French Roast - SW6069
Vibrant Brown TH-08	Ledgestone	Evening Blue	Evening Blue	Pebblestone Clay	Almond	Tavern Taupe - SW7508	Tavern Taupe - SW7508
Vibrant Brown TH-09	Ledgestone	Autumn Tan	Autumn Tan	Spanish Moss	Almond	Roycroft Bronze Green - SW2846	Roycroft Bronze Green - SW2846
Vibrant Brown TH-10	Ledgestone	Countrylane Red	Countrylane Red	Pebblestone Clay	Almond	Tavern Taupe - SW7508	Tavern Taupe - SW7508
Vibrant Brown TH-11	Ledgestone	Mountain Sage	Mountain Sage	Spanish Moss	Almond	Roycroft Bronze Green - SW2846	Roycroft Bronze Green - SW2846
Vibrant Brown TH-12	Ledgestone	Sandstone Beige	Sandstone Beige	Terra Brown	Almond	French Roast - SW6069	French Roast - SW6069
Vibrant Brown TH-13	Ledgestone	Evening Blue	Evening Blue	Blue	Almond	Outerspace - SW6251	Outerspace - SW6251
Vibrant Brown TH-14	Ledgestone	Monterey Taupe	Monterey Taupe	Terra Brown	Almond	French Roast - SW6069	French Roast - SW6069
Vibrant Brown TH-15	Ledgestone	Countrylane Red	Countrylane Red	Brown	Almond	Black Fox - SW7020	Black Fox - SW7020
Vibrant Brown TH-16	Ledgestone	Mountain Sage	Mountain Sage	Pebblestone Clay	Almond	Tavern Taupe - SW7508	Tavern Taupe - SW7508
Vibrant Brown TH-17	Ledgestone	Autumn Tan	Autumn Tan	Spanish Moss	Almond	Roycroft Bronze Green - SW2846	Roycroft Bronze Green - SW2846
Vibrant Brown TH-18	Ledgestone	Sandstone Beige	Sandstone Beige	Terra Brown	Almond	French Roast - SW6069	French Roast - SW6069
Vibrant Brown TH-19	Ledgestone	Heathered Moss	Mountain Sage	Spanish Moss	Almond	Roycroft Bronze Green - SW2846	Roycroft Bronze Green - SW2846
Vibrant Brown TH-20	Ledgestone	Monterey Taupe	Monterey Taupe	Blue	Almond	Outerspace - SW6251	Outerspace - SW6251
Vibrant Brown TH-21	Ledgestone	Countrylane Red	Countrylane Red	Brown	Almond	Black Fox - SW7020	Black Fox - SW7020
Vibrant Brown TH-22	Ledgestone	Autumn Tan	Autumn Tan	Blue	Almond	Outerspace - SW6251	Outerspace - SW6251
Vibrant Brown TH-23	Ledgestone	Monterey Taupe	Monterey Taupe	Spanish Moss	AlmondRoyo	roft Bronze Green - SW2846	Roycroft Bronze Green - SW2846



Lot # Scheme Code	Meridian Salisbury Brick	<b>Environmental Stone</b>	Primary Siding	Accent Siding	Shutters	Bright Door	Complementary Door	Building Configuration
1 Terra H TH-1	Olde Columbia	<b>Bucks County</b>	Timber Bark	Timber Bark	Brown	Rookwood Blue Green - SW2811	Black Fox - SW7020	Basement level entry front garage with a rear egress window
2 Terra H TH-2	Catawba Ridge	<b>Bucks County</b>	Cobble Stone	Cobble Stone	Peppercorn	Aurora Brown - SW2837	Sealskin - SW7675	Basement level entry front garage with a rear egress window
3 Terra H TH-3	Berkshire	<b>Bucks County</b>	Gray Slate	Gray Slate	Black	Rookwood Blue Green - SW2811	Tricorn Black - SW6258	Basement level entry front garage with a rear egress window
4 Terra H TH-4	Walnut Grove	<b>Bucks County</b>	Monterey Taupe	Monterey Taupe	Winestone	Deep Maroon - SW0072	Marooned - SW6020	Basement level entry front garage with a rear egress window
5 Terra H TH-5	LaCava	<b>Bucks County</b>	Iron Gray	Iron Gray	Blackwatch Green	Pewter Green - SW6208	Rookwood Shutter Green - SW2809 Green	Basement level entry front garage with a rear egress window
6 Terra H TH-6	Craggy Mountain	<b>Bucks County</b>	Navajo Beige	Navajo Beige	Spanish Moss	Coconut Husk - SW6111	Roycroft Bronze Green - SW2846	Basement level entry front garage with a rear egress window
7 Terra H TH-7	Walnut Grove	<b>Bucks County</b>	Gray Slate	Gray Slate	Black	Bunglehouse Blue - SW0048	Tricorn Black - SW6258	Basement level entry front garage with a rear egress window
8 Terra H TH-1	Olde Columbia	<b>Bucks County</b>	Timber Bark	Timber Bark	Brown	Rookwood Blue Green - SW2811	Black Fox - SW7020	Basement level entry front garage with a rear egress window
9 Terra H TH-2	Catawba Ridge	Bucks County	Cobble Stone	Cobble Stone	Peppercorn	Aurora Brown - SW2837	Sealskin - SW7675	Basement level entry front garage with a rear egress window
10 Terra H TH-3	Berkshire	Bucks County	Gray Slate	Gray Slate	Black	Rookwood Blue Green - SW2811	Tricorn Black - SW6258	Basement level entry front garage with a rear egress window
11 Terra H TH-4	Walnut Grove	Bucks County	Monterey Taupe	Monterey Taupe	Winestone	Deep Maroon - SW0072	Marooned - SW6020	Basement level entry front garage with a rear egress window
12 Terra H TH-5	LaCava	Bucks County	Iron Gray	Iron Gray	Blackwatch Green	Pewter Green - SW6208	Rookwood Shutter Green - SW2809 Green	Basement level entry front garage with a rear egress window
13 Terra H TH-6	Craggy Mountain	Bucks County	Navajo Beige	Navajo Beige	Spanish Moss	Coconut Husk - SW6111	Roycroft Bronze Green - SW2846	Basement level entry front garage with a rear egress window
14 Terra H TH-7	Walnut Grove	Bucks County	Gray Slate	Gray Slate	Black	Bunglehouse Blue - SW0048	Tricorn Black - SW6258	Basement level entry front garage with a rear egress window
15 Terra H TH-1	Olde Columbia	Bucks County	Timber Bark	Timber Bark	Brown	Rookwood Blue Green - SW2811	Black Fox - SW7020	Basement level entry front garage with a rear egress window
16 Terra H TH-2	Catawba Ridge	Bucks County	Cobble Stone	Cobble Stone	Peppercorn	Aurora Brown - SW2837	Sealskin - SW7675	Basement level entry front garage with a rear egress window
17 Terra H TH-3	Berkshire	Bucks County	Gray Slate	Gray Slate	Black	Rookwood Blue Green - SW2811	Tricorn Black - SW6258	Basement level entry front garage with a rear egress window
18 Terra H TH-4	Walnut Grove	Bucks County	Monterey Taupe	Monterey Taupe	Winestone	Deep Maroon - SW0072	Marooned - SW6020	Basement level entry front garage with a rear egress window
19 Terra H TH-5	LaCava	Bucks County	Iron Gray	Iron Gray	Blackwatch Green	Pewter Green - SW6208	Rookwood Shutter Green - SW2809 Green	Basement level entry front garage with a rear egress window
20 Terra H TH-6	Craggy Mountain	Bucks County	Navajo Beige	Navajo Beige	Spanish Moss	Coconut Husk - SW6111	Roycroft Bronze Green - SW2846	Basement level entry front garage with a rear egress window
21 Terra H TH-7	Walnut Grove	Bucks County	Gray Slate	Gray Slate	Black	Bunglehouse Blue - SW0048	Tricorn Black - SW6258	Basement level entry rear garage
22 Terra H TH-1	Olde Columbia	Bucks County	Timber Bark	Timber Bark	Brown	Rookwood Blue Green - SW2811	Black Fox - SW7020	Basement level entry rear garage
23 Terra H TH-2	Catawba Ridge	Bucks County	Cobble Stone	Cobble Stone	Peppercorn	Aurora Brown - SW2837	Sealskin - SW7675	Basement level entry rear garage
24 Terra H TH-3	Berkshire	Bucks County	Gray Slate	Gray Slate	Black	Rookwood Blue Green - SW2811	Tricorn Black - SW6258	Basement level entry rear garage
25 Terra H TH-4	Walnut Grove	Bucks County	Monterey Taupe	Monterey Taupe	Winestone	Deep Maroon - SW0072	Marooned - SW6020	Basement level entry rear garage
26 Terra H TH-5	LaCava	Bucks County	Iron Gray	Iron Gray	Blackwatch Green	Pewter Green - SW6208	Rookwood Shutter Green - SW2809 Green	Basement level entry rear garage
27 Terra H TH-6	Craggy Mountain	Bucks County	Navajo Beige	Navajo Beige	Spanish Moss	Coconut Husk - SW6111	Roycroft Bronze Green - SW2846	Basement level entry rear garage
28 Terra H TH-7	Walnut Grove	Bucks County	Gray Slate	Gray Slate	Black	Bunglehouse Blue - SW0048	Tricorn Black - SW6258	Basement level entry rear garage
29 Terra H TH-1	Olde Columbia	Bucks County	Timber Bark	Timber Bark	Brown	Rookwood Blue Green - SW2811	Black Fox - SW7020	Basement level entry rear garage
30 Terra H TH-2	Catawba Ridge	Bucks County	Cobble Stone	Cobble Stone	Peppercorn	Aurora Brown - SW2837	Sealskin - SW7675	Basement level entry rear garage
31 Terra H TH-3	Berkshire	Bucks County	Gray Slate	Gray Slate	Black	Rookwood Blue Green - SW2811	Tricorn Black - SW6258	Basement level entry rear garage
32 Terra H TH-4	Walnut Grove	Bucks County		Monterey Taupe	Winestone	Deep Maroon - SW0072	Marooned - SW6020	Basement level entry rear garage
33 Terra H TH-5	LaCava	Bucks County	Iron Gray	Iron Gray		Pewter Green - SW6208	Rookwood Shutter Green - SW2809 Green	Basement level entry rear garage
34 Terra H TH-6	Craggy Mountain	Bucks County	Navajo Beige	Navajo Beige	Spanish Moss	Coconut Husk - SW6111	Roycroft Bronze Green - SW2846	Basement level entry rear garage
35 Terra H TH-7	Walnut Grove	Bucks County	Gray Slate	Gray Slate	Black	Bunglehouse Blue - SW0048	Tricorn Black - SW6258	Basement level entry rear garage
36 Terra H TH-1	Olde Columbia	Bucks County	Timber Bark	Timber Bark	Brown	Rookwood Blue Green - SW2811	Black Fox - SW7020	Basement level entry rear garage
37 Terra H TH-2	Catawba Ridge	Bucks County	Cobble Stone	Cobble Stone	Peppercorn	Aurora Brown - SW2837	Sealskin - SW7675	Basement level entry rear garage
38 Terra H TH-3	Berkshire	Bucks County	Gray Slate	Gray Slate	Black	Rookwood Blue Green - SW2811	Tricorn Black - SW6258	Basement level entry rear garage
39 Terra H TH-4	Walnut Grove	Bucks County	Monterey Taupe	Monterey Taupe	Winestone	Deep Maroon - SW0072	Marooned - SW6020	Basement level entry rear garage
40 Terra H TH-5	LaCava Conserv Mountain	Bucks County	Iron Gray	Iron Gray	Blackwatch Green	Pewter Green - SW6208	Rookwood Shutter Green - SW2809 Green	Mid-level entry with rear garage at basement level
41 Terra H TH-6	Craggy Mountain	Bucks County	Navajo Beige	Navajo Beige	Spanish Moss	Coconut Husk - SW6111	Roycroft Bronze Green - SW2846	Mid-level entry with rear garage at basement level
42 Terra H TH-7	Walnut Grove	Bucks County	Gray Slate	Gray Slate	Black	Bunglehouse Blue - SW0048	Tricorn Black - SW6258	Mid-level entry with rear garage at basement level
43 Terra H TH-1	Olde Columbia	Bucks County	Timber Bark	Timber Bark	Brown	Rookwood Blue Green - SW2811	Black Fox - SW7020	Mid-level entry with rear garage at basement level
44 Terra H TH-2	Catawba Ridge	Bucks County	Crow State	Crow State	Peppercorn	Aurora Brown - SW2837	Sealskin - SW7675	Mid-level entry with rear garage at basement level
45 Terra H TH-3	Berkshire Walnut Croup	Bucks County	Gray Slate	Gray Slate	Black	Rookwood Blue Green - SW2811	Tricorn Black - SW6258	Mid-level entry with rear garage at basement level
46 Terra H TH-4	Walnut Grove	Bucks County	Monterey Taupe	Monterey Taupe	Winestone	Deep Maroon - SW0072	Marooned - SW6020	Mid-level entry with rear garage at basement level
47 Terra H TH-5	LaCava	Bucks County	Iron Gray	Iron Gray	Blackwatch Green	Pewter Green - SW6208	Rookwood Shutter Green - SW2809 Green	Mid-level entry with rear garage at basement level



Lot # Scheme Code	Meridian Salisbury Brick	<b>Environmental Stone</b>	Primary Siding	Accent Siding	Shutters	Bright Door	Complementary Door	Building Configuration
48 Terra H TH-6	Craggy Mountain	<b>Bucks County</b>	Navajo Beige	Navajo Beige	Spanish Moss	Coconut Husk - SW6111	Roycroft Bronze Green - SW2846	Mid-level entry with rear garage at basement level
49 Terra H TH-7	Walnut Grove	<b>Bucks County</b>	Gray Slate	Gray Slate	Black	Bunglehouse Blue - SW0048	Tricorn Black - SW6258	Mid-level entry with rear garage at basement level
50 Terra H TH-1	Olde Columbia	<b>Bucks County</b>	Timber Bark	Timber Bark	Brown	Rookwood Blue Green - SW2811	Black Fox - SW7020	Mid-level entry with rear garage at basement level
51 Terra H TH-2	Catawba Ridge	<b>Bucks County</b>	Cobble Stone	Cobble Stone	Peppercorn	Aurora Brown - SW2837	Sealskin - SW7675	Mid-level entry with rear garage at basement level
52 Terra H TH-3	Berkshire	<b>Bucks County</b>	Gray Slate	Gray Slate	Black	Rookwood Blue Green - SW2811	Tricorn Black - SW6258	Mid-level entry with rear garage at basement level
53 Terra H TH-4	Walnut Grove	<b>Bucks County</b>	Monterey Taupe	Monterey Taupe	Winestone	Deep Maroon - SW0072	Marooned - SW6020	Mid-level entry with rear garage at basement level
54 Terra H TH-5	LaCava	<b>Bucks County</b>	Iron Gray	Iron Gray	Blackwatch Green	Pewter Green - SW6208	Rookwood Shutter Green - SW2809 Green	Mid-level entry with rear garage at basement level
55 Terra H TH-6	Craggy Mountain	<b>Bucks County</b>	Navajo Beige	Navajo Beige	Spanish Moss	Coconut Husk - SW6111	Roycroft Bronze Green - SW2846	Mid-level entry with rear garage at basement level
56 Terra H TH-7	Walnut Grove	<b>Bucks County</b>	Gray Slate	Gray Slate	Black	Bunglehouse Blue - SW0048	Tricorn Black - SW6258	Mid-level entry with rear garage at basement level
57 Terra H TH-1	Olde Columbia	<b>Bucks County</b>	Timber Bark	Timber Bark	Brown	Rookwood Blue Green - SW2811	Black Fox - SW7020	Mid-level entry with rear garage at basement level
58 Terra H TH-2	Catawba Ridge	<b>Bucks County</b>	Cobble Stone	Cobble Stone	Peppercorn	Aurora Brown - SW2837	Sealskin - SW7675	Mid-level entry with rear garage at basement level
59 <b>Terra H TH-3</b>	Berkshire	<b>Bucks County</b>	Gray Slate	Gray Slate	Black	Rookwood Blue Green - SW2811	Tricorn Black - SW6258	Basement level entry front garage with a rear walkout door
60 Terra H TH-4	Walnut Grove	<b>Bucks County</b>	Monterey Taupe	Monterey Taupe	Winestone	Deep Maroon - SW0072	Marooned - SW6020	Basement level entry front garage with a rear walkout door
61 Terra H TH-5	LaCava	<b>Bucks County</b>	Iron Gray	Iron Gray	Blackwatch Green	Pewter Green - SW6208	Rookwood Shutter Green - SW2809 Green	Basement level entry front garage with a rear walkout door
62 Terra H TH-6	Craggy Mountain	<b>Bucks County</b>	Navajo Beige	Navajo Beige	Spanish Moss	Coconut Husk - SW6111	Roycroft Bronze Green - SW2846	Basement level entry front garage with a rear walkout door
63 Terra H TH-7	Walnut Grove	<b>Bucks County</b>	Gray Slate	Gray Slate	Black	Bunglehouse Blue - SW0048	Tricorn Black - SW6258	Basement level entry front garage with a rear walkout door
64 Terra H TH-1	Olde Columbia	<b>Bucks County</b>	Timber Bark	Timber Bark	Brown	Rookwood Blue Green - SW2811	Black Fox - SW7020	Basement level entry front garage with a rear walkout door
65 Terra H TH-2	Catawba Ridge	<b>Bucks County</b>	Cobble Stone	Cobble Stone	Peppercorn	Aurora Brown - SW2837	Sealskin - SW7675	Basement level entry front garage with a rear walkout door
66 Terra H TH-3	Berkshire	<b>Bucks County</b>	Gray Slate	Gray Slate	Black	Rookwood Blue Green - SW2811	Tricorn Black - SW6258	Basement level entry front garage with a rear walkout door
67 Terra H TH-4	Walnut Grove	<b>Bucks County</b>	Monterey Taupe	Monterey Taupe	Winestone	Deep Maroon - SW0072	Marooned - SW6020	Basement level entry front garage with a rear walkout door
68 Terra H TH-5	LaCava	Bucks County	Iron Gray	Iron Gray	Blackwatch Green	Pewter Green - SW6208	Rookwood Shutter Green - SW2809 Green	Basement level entry front garage with a rear walkout door
69 Terra H TH-6	Craggy Mountain	Bucks County	Navajo Beige	Navajo Beige	Spanish Moss	Coconut Husk - SW6111	Roycroft Bronze Green - SW2846	Basement level entry rear garage
70 Terra H TH-7	Walnut Grove	Bucks County	Gray Slate	Gray Slate	Black	Bunglehouse Blue - SW0048	Tricorn Black - SW6258	Basement level entry rear garage
71 Terra H TH-1	Olde Columbia	Bucks County	Timber Bark	Timber Bark	Brown	Rookwood Blue Green - SW2811	Black Fox - SW7020	Basement level entry rear garage
72 Terra H TH-2	Catawba Ridge	Bucks County	Cobble Stone	Cobble Stone	Peppercorn	Aurora Brown - SW2837	Sealskin - SW7675	Basement level entry rear garage
73 <b>Terra H TH-3</b>	Berkshire	Bucks County	Gray Slate	Gray Slate	Black	Rookwood Blue Green - SW2811	Tricorn Black - SW6258	Basement level entry rear garage
74 Terra H TH-4	Walnut Grove	Bucks County	Monterey Taupe	Monterey Taupe	Winestone	Deep Maroon - SW0072	Marooned - SW6020	Basement level entry rear garage
75 <b>Terra H TH-5</b>	LaCava	Bucks County	Iron Gray	Iron Gray	Blackwatch Green	Pewter Green - SW6208	Rookwood Shutter Green - SW2809 Green	Basement level entry rear garage
76 <b>Terra H TH-6</b>	Craggy Mountain	Bucks County	Navajo Beige	Navajo Beige	Spanish Moss	Coconut Husk - SW6111	Roycroft Bronze Green - SW2846	Basement level entry rear garage
77 <b>Terra H TH-7</b>	Walnut Grove	Bucks County	Gray Slate	Gray Slate	Black	Bunglehouse Blue - SW0048	Tricorn Black - SW6258	Basement level entry rear garage
78 Terra H TH-1	Olde Columbia	Bucks County	Timber Bark	Timber Bark	Brown	Rookwood Blue Green - SW2811	Black Fox - SW7020	Basement level entry rear garage
79 <b>Terra H TH-2</b>	Catawba Ridge	Bucks County	Cobble Stone	Cobble Stone	Peppercorn	Aurora Brown - SW2837	Sealskin - SW7675	Basement level entry rear garage
80 Terra H TH-3	Berkshire	Bucks County	Gray Slate	Gray Slate	Black	Rookwood Blue Green - SW2811	Tricorn Black - SW6258	Basement level entry rear garage
81 Terra H TH-4	Walnut Grove	Bucks County	Monterey Taupe	Monterey Taupe	Winestone	Deep Maroon - SW0072	Marooned - SW6020	Basement level entry front garage with a rear walkout door
82 Terra H TH-5	LaCava	Bucks County	Iron Gray	Iron Gray	Blackwatch Green	Pewter Green - SW6208	Rookwood Shutter Green - SW2809 Green	Basement level entry front garage with a rear walkout door
83 Terra H TH-6	Craggy Mountain	Bucks County	Navajo Beige	Navajo Beige	Spanish Moss	Coconut Husk - SW6111	Roycroft Bronze Green - SW2846	Basement level entry front garage with a rear walkout door
84 Terra H TH-7	Walnut Grove	Bucks County	Gray Slate	Gray Slate	Black	Bunglehouse Blue - SW0048	Tricorn Black - SW6258	Basement level entry front garage with a rear walkout door
85 Terra H TH-1	Olde Columbia	Bucks County	Timber Bark	Timber Bark	Brown	Rookwood Blue Green - SW2811	Black Fox - SW7020	Basement level entry front garage with a rear walkout door
86 Terra H TH-2	Catawba Ridge	Bucks County	Cobble Stone	Cobble Stone	Peppercorn	Aurora Brown - SW2837	Sealskin - SW7675	Basement level entry front garage with a rear walkout door
87 Terra H TH-3	Berkshire	Bucks County	Gray Slate	Gray Slate	Black	Rookwood Blue Green - SW2811	Tricorn Black - SW6258	Basement level entry front garage with a rear walkout door
88 Terra H TH-4	Walnut Grove	Bucks County	Monterey Taupe	Monterey Taupe	Winestone	Deep Maroon - SW0072	Marooned - SW6020	Basement level entry front garage with a rear walkout door
89 Terra H TH-5	LaCava	Bucks County	Iron Gray	Iron Gray	Blackwatch Green	Pewter Green - SW6208	Rookwood Shutter Green - SW2809 Green	Basement level entry front garage with a rear walkout door
90 Terra H TH-6	Craggy Mountain	Bucks County	Navajo Beige	Navajo Beige	Spanish Moss	Coconut Husk - SW6111	Roycroft Bronze Green - SW2846	Basement level entry front garage with a rear walkout door
91 Terra H TH-7	Walnut Grove	Bucks County	Gray Slate	Gray Slate	Black	Bunglehouse Blue - SW0048	Tricorn Black - SW6258	Basement level entry front garage with a rear walkout door
92 Terra H TH-1	Olde Columbia	Bucks County	Timber Bark	Timber Bark	Brown	Rookwood Blue Green - SW2811	Black Fox - SW7020	Basement level entry front garage with a rear walkout door
93 <b>Terra H TH-2</b>	Catawba Ridge	Bucks County	Cobble Stone	Cobble Stone	Peppercorn	Aurora Brown - SW2837	Sealskin - SW7675	Basement level entry front garage with a rear walkout door



Lot#	Scheme Code	Meridian Salisbury Brick	<b>Environmental Stone</b>	Primary Siding	Accent Siding	Shutters	Bright Door	Complementary Door	Building Configuration
94	Terra H TH-3	Berkshire	<b>Bucks County</b>	Gray Slate	Gray Slate	Black	Rookwood Blue Green - SW2811	Tricorn Black - SW6258	Basement level entry front garage with a rear egress window
95	Terra H TH-4	Walnut Grove	<b>Bucks County</b>	Monterey Taupe	Monterey Taupe	Winestone	Deep Maroon - SW0072	Marooned - SW6020	Basement level entry front garage with a rear egress window
96	Terra H TH-5	LaCava	<b>Bucks County</b>	Iron Gray	Iron Gray	Blackwatch Green	Pewter Green - SW6208	Rookwood Shutter Green - SW2809 Green	Basement level entry front garage with a rear egress window
97	Terra H TH-6	Craggy Mountain	<b>Bucks County</b>	Navajo Beige	Navajo Beige	Spanish Moss	Coconut Husk - SW6111	Roycroft Bronze Green - SW2846	Basement level entry front garage with a rear egress window
98	Terra H TH-7	Walnut Grove	<b>Bucks County</b>	Gray Slate	Gray Slate	Black	Bunglehouse Blue - SW0048	Tricorn Black - SW6258	Basement level entry front garage with a rear egress window
99	Terra H TH-1	Olde Columbia	<b>Bucks County</b>	Timber Bark	Timber Bark	Brown	Rookwood Blue Green - SW2811	Black Fox - SW7020	Basement level entry front garage with a rear egress window
100	Terra H TH-2	Catawba Ridge	<b>Bucks County</b>	Cobble Stone	Cobble Stone	Peppercorn	Aurora Brown - SW2837	Sealskin - SW7675	Basement level entry front garage with a rear egress window
101	Terra H TH-3	Berkshire	<b>Bucks County</b>	Gray Slate	Gray Slate	Black	Rookwood Blue Green - SW2811	Tricorn Black - SW6258	Basement level entry front garage with a rear egress window
102	Terra H TH-4	Walnut Grove	<b>Bucks County</b>	Monterey Taupe	Monterey Taupe	Winestone	Deep Maroon - SW0072	Marooned - SW6020	Basement level entry front garage with a rear egress window
103	Terra H TH-5	LaCava	<b>Bucks County</b>	Iron Gray	Iron Gray	Blackwatch Green	Pewter Green - SW6208	Rookwood Shutter Green - SW2809 Green	Basement level entry front garage with a rear egress window
104	Terra H TH-6	Craggy Mountain	<b>Bucks County</b>	Navajo Beige	Navajo Beige	Spanish Moss	Coconut Husk - SW6111	Roycroft Bronze Green - SW2846	Basement level entry front garage with a rear egress window
105	Terra H TH-7	Walnut Grove	<b>Bucks County</b>	Gray Slate	Gray Slate	Black	Bunglehouse Blue - SW0048	Tricorn Black - SW6258	Basement level entry front garage with a rear egress window
106	Terra H TH-1	Olde Columbia	<b>Bucks County</b>	Timber Bark	Timber Bark	Brown	Rookwood Blue Green - SW2811	Black Fox - SW7020	Basement level entry front garage with a rear egress window
107	Terra H TH-2	Catawba Ridge	<b>Bucks County</b>	Cobble Stone	Cobble Stone	Peppercorn	Aurora Brown - SW2837	Sealskin - SW7675	Basement level entry front garage with a rear egress window
108	Terra H TH-3	Berkshire	<b>Bucks County</b>	Gray Slate	Gray Slate	Black	Rookwood Blue Green - SW2811	Tricorn Black - SW6258	Basement level entry front garage with a rear egress window
109	Terra H TH-4	Walnut Grove	<b>Bucks County</b>	Monterey Taupe	Monterey Taupe	Winestone	Deep Maroon - SW0072	Marooned - SW6020	Basement level entry front garage with a rear egress window
110	Terra H TH-5	LaCava	<b>Bucks County</b>	Iron Gray	Iron Gray	Blackwatch Green	Pewter Green - SW6208	Rookwood Shutter Green - SW2809 Green	Basement level entry front garage with a rear egress window
111	Terra H TH-6	Craggy Mountain	<b>Bucks County</b>	Navajo Beige	Navajo Beige	Spanish Moss	Coconut Husk - SW6111	Roycroft Bronze Green - SW2846	Basement level entry front garage with a rear egress window
112	Terra H TH-7	Walnut Grove	<b>Bucks County</b>	Gray Slate	Gray Slate	Black	Bunglehouse Blue - SW0048	Tricorn Black - SW6258	Basement level entry front garage with a rear egress window



